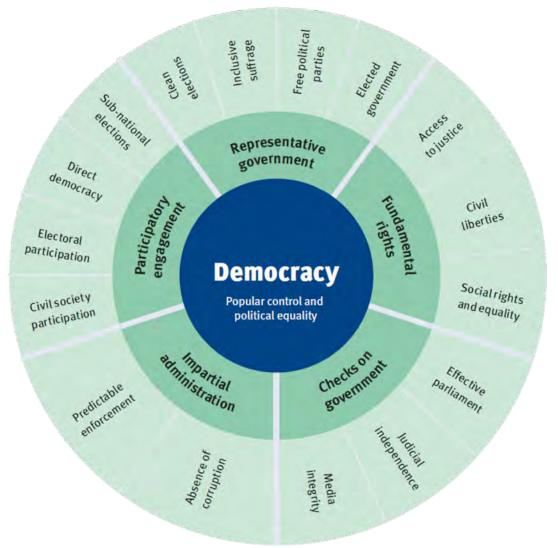
The Global State of Democracy

EXPLORING DEMOCRACY'S RESILIENCE. 2017 EDITION



The Global State of Democracy Indices





Key finding



Democracy is at a crossroads



Half full and half empty

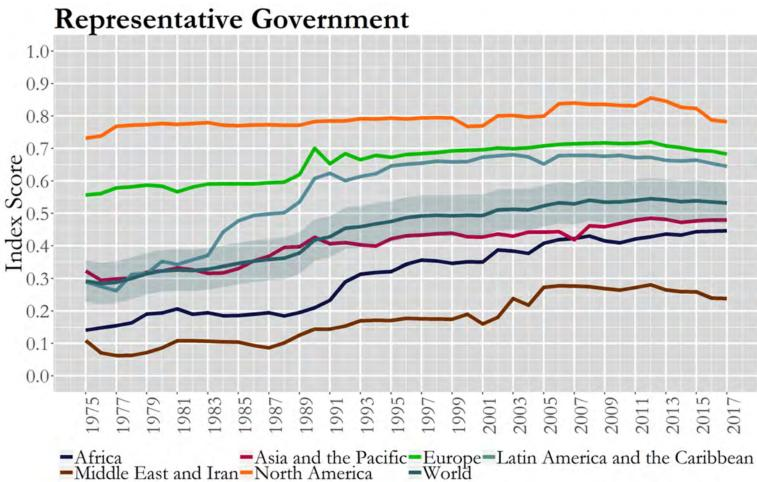






Regional trends, 1975-2017



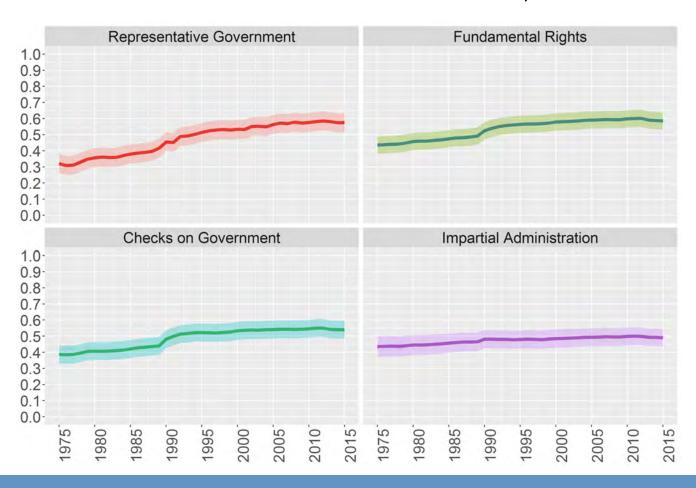


Scoring runs from 0 to 1, with 0 representing the lowest achievement and 1 the highest. Source: International IDEA, The Global State of Democracy Indices, 2017, https://www.idea.int/gsod-indices

The Global State of Democracy, 1975-2015

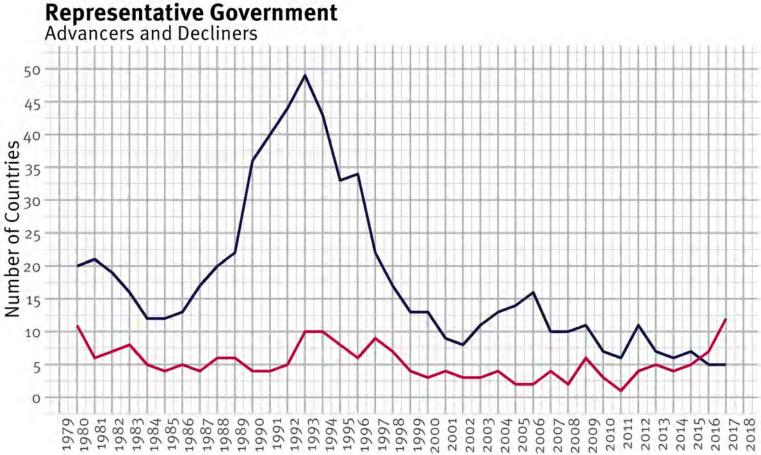


Global trends in four democratic dimensions, 1975-2015



The Global State of Democracy, 1975-2017





—Advancers—Decliners

Source: International IDEA, The Global State of Democracy Indices, 2017, http://www.idea.int/gsod-indices

Challenges and threats










Rising inequality undermines democracy





Money, influence, corruption and capture:

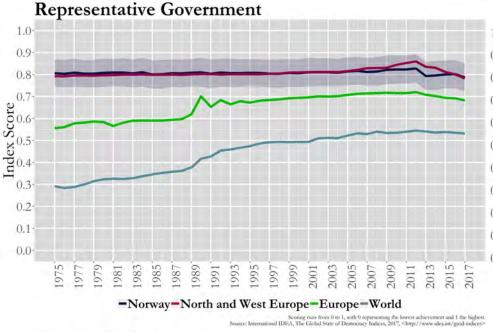
Can democracy be protected?

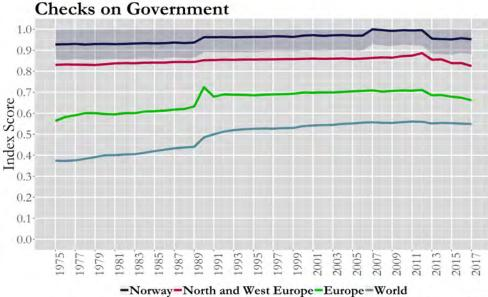




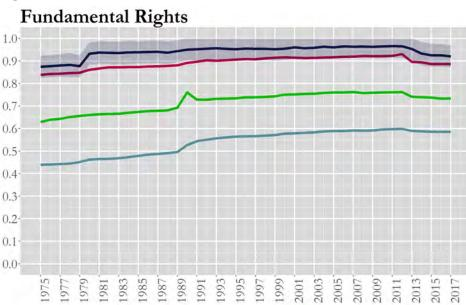


Norway?

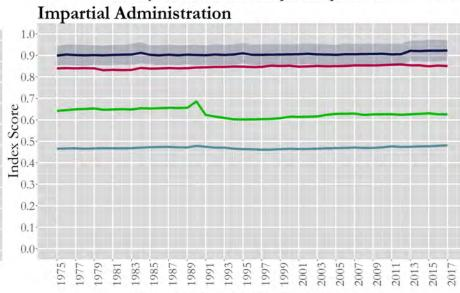




Scoring runs from 0 to 1, with 0 representing the lowest achievement and 1 the highest. Source: International IDEA, The Global State of Democracy Indices, 2017, https://www.idea.unt/good-indices



-Norway-North and West Europe-Europe-World



-Norway-North and West Europe-Europe-World

Scoring runs from 0 to 1, with 0 representing the lowest achievement and 1 the highest Source: International IDEA, The Global State of Democracy Indices 2017, http://www.idea.im/gsod-indices

